





Modular gas deck oven

2 decks composition

serieP gas consists of one or more independent baking chambers and an optional prover or stand. The baking surface is made of refractory stone allowing the perfect heat distribution over the whole surface and making this oven particularly suitable for direct pizza baking, on floor or on trays. Temperature management is electronic. The oven door is hinged at the bottom, with a tempered glass window to check the product during baking. The stand consists of a painted metal structure, while the prover is a stainless steel cabinet equipped with a heating thermostat. The prover can reach the maximum temperature of 65°C(149°F), whereas the maximum temperature of the baking chamber is 450°C (842°F).



OPERATION

- · Heating by ramp burner
- Electronic temperature management
- Protected incandescent lighter
- Flame detector
- Maximum temperature reached 450°C (842°F)
- Continuous temperatures monitoring in baking chamber by thermocouple
- Exhaust fumes B11 or B21

CONSTRUCTION

- Structure made in folded stainless steel
- Side panels in painted sheet metal
- Hood in stainless steel
- Steam duct in stainless steel plate
- Stainless steel door, tempered glass
- Handles in thermoplastic material
- Two-layer refractory brick baking surface
- Top and side structure in aluminised steel
- Rock wool heat insulation

ACCESSORIES

- Leavening prover on wheels height 600, 800mm
- Stand with wheels height 400, 800, 950mm
- Spacer element height 300mm
- Additional tray holder guides for compartment and stand
- Activator discharge vapors
- Frontless hood

INTERNAL BAKING DIMENSIONS

 Internal height
 180mm

 Internal depth
 740mm

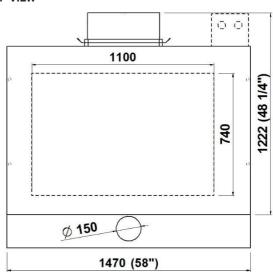
 Internal widht
 1100mm

 Baking surface
 0,8m²

STANDARD EQUIPMENT

- Dual halogen lighting
- Independent maximum temperature safety device

TOP VIEW





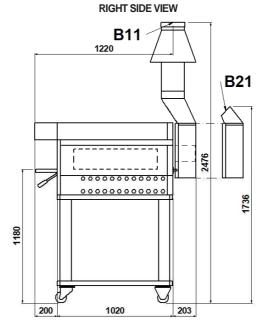
REAR VIEW

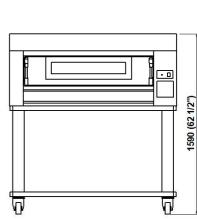


1 baking chamber height 18cm

(assembled with stand height 950mm)

38 B C A OCCOMPOSITION OF THE PROPERTY OF





FRONT VIEW

NOTE: The dimensions indicated in the views are in millimeters. B11 DIRECT VENTILATION (ø int 207mm). B21 UNDER VENTILATION HOOD

Α	В	С	D
1/2"		M6	120V
cone shaped male gas manifold	fairleads	equipotential screws	only for UL model

DIMENSIONS	DI	М	ΕN	ISI	0	NS
------------	----	---	----	-----	---	----

SHIPPING INFORMATION

External height	640mm	Packed in wooden crate	
External depth	1222mm	Height	900mm
External width	1470mm	Depth	1730mm
Weight	237kg	Width	1660mm

Weight (237+50)kg

TOTAL BAKING CAPACITY

Tray (600x400)mm Pizza diameter 300mm Pizza diameter 450mm When combined with leavening compartment or stand:

6 Max height 1850mm
2 Max weight (329+60)kg

FEEDING AND POWER

Appliance type B11 or B21 Gas power supply METHANE or LPG

*Consumption per hour max

 Methane G20
 2,28m³/h

 Methane G25
 2,64m³/h

 LPG G30
 1,7kg/h

Electric power supply

A.C. V230 1N

Frequency 50/60Hz Thermal Capacity 21,5kW

Connecting cable for each chamber

type H07RN-F

3x2,5mm² (V230 1N)

Power supply (optional prover)

A.C. V230 1N 50/60 Hz

Max power 1,5kW *Average power cons 0,8kWh Conn. Cable type H07RN-F 3x1,5mm²

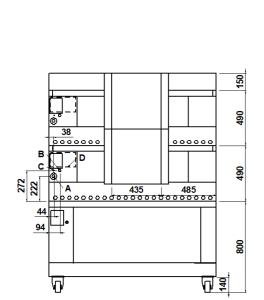


P110G A

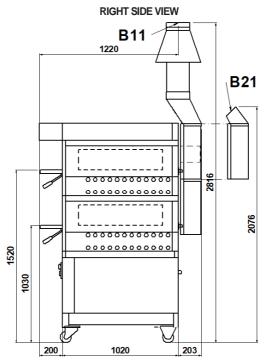


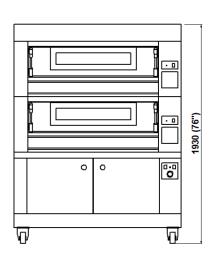
2 baking chambers height 18cm

(assembled with prover height 800mm)



REAR VIEW





FRONT VIEW

NOTE: The dimensions indicated in the views are in millimeters. B11 DIRECT VENTILATION (ø int 207mm). B21 UNDER VENTILATION HOOD

A	В	С	D
1/2"		M6	120V
cone shaped male gas manifold	fairleads	equipotential screws	only for UL model

DIMENSIONS		SHIPPING INFORMATION	ON	FEEDING AND POWER	
External height	1130mm	Packed in wooden crate	Э	Appliance type B11 or B21	
External depth	1222mm	Height	1390mm	Gas power supply	
External width	1470mm	Depth	1730mm	METHANE or LPG	
Weight	425kg	Width	1660mm	*Consumption per hour max	
		Weight	(425+60)kg	Methane G20	4,56m ³ /h
TOTAL BAKING CAPACITY				Methane G25	5,28m ³ /h
Tray (600x400)mm	4	When combined wit compartment or stand:		LPG G30	3,4kg/h
Pizza diameter 300mm	12	Max height	2190mm	Electric power supply	
Pizza diameter 450mm	4	Max weight	(517+70)kg	A.C. V230 1N	
				Frequency	50/60Hz
				Thermal Capacity	43kW

Connecting cable for each chamber type H07RN-F 3x2,5mm² (V230 1N) Power supply (optional prover) A.C. V230 1N 50/60 Hz

Max power 1,5kW *Average power cons 0,8kWh Conn. Cable type H07RN-F 3x1,5mm²

* This value is subject to variation according to the way in which the equipment is used

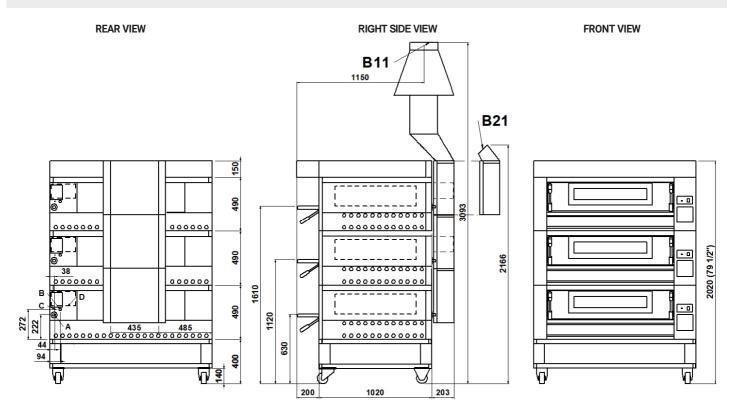
NOTE: MORETTI FORNI S.P.A. reserves the right to modify the characteristics of the products illustrated in this publication without prior notice

P110G A



3 baking chambers height 18cm

(assembled with stand height 400mm)



NOTE: The dimensions indicated in the views are in millimeters. B11 DIRECT VENTILATION (ø int 254mm). B21 UNDER VENTILATION HOOD

Α	В	С	D
1/2"		M6	120V
cone shaped male gas manifold	fairleads	equipotential screws	only for UL model

with

leavening

DIMENSIONS	SHIPPING INFORMATIO	N FEEDING	S AND POWER	
1/2" cone shaped male gas manifold	fairleads	M6 equipotential screws	120V only for UL model	

External height	1620mm	Packed in wooden crate	
External depth	1222mm	Height	1880mm
External width	1470mm	Depth	1730mm
Weight	625kg	Width	1660mm
-	_	Weight	(625+70)kg

When combined

TOTAL BAKING CAPACITY

Tray (600x400)mm

Diag (000x+00)IIIII	10	compartment or stand:	
Pizza diameter 300mm	18	Max height	2280mm
Pizza diameter 450mm	6	Max weight	(690+80)kg
		•	, ,

FEEDING AND POWER

Appliance type B11 or B21

Gas power supply METHANE or LPG *Consumption per hour max Methane G20 6,84m³/h 7,92m³/h Methane G25 LPG G30 5,1kg/h

Electric power supply A.C. V230 1N

Frequency 50/60Hz Thermal Capacity 64,5kW

Connecting cable for each chamber type H07RN-F

3x2,5mm² (V230 1N)

Power supply (optional prover)

A.C. V230 1N 50/60 Hz

Max power 1,5kW *Average power cons 0,8kWh Conn. Cable type H07RN-F 3x1,5mm²

* This value is subject to variation according to the way in which the equipment is used

NOTE: MORETTI FORNI S.P.A. reserves the right to modify the characteristics of the products illustrated in this publication without prior notice





TECHNICAL DATA

ONLY FOR UL MODEL

		NATURAL	7inWC	17,4mbar
	Cooperation	LP-GAS	11inWC	27,4mbar
	Gas power supply	Thermal Capacity	Btu/hr	73361
		Thermal Capacity	kW	21,5
		Standard feeding	A.C. V240	1ph 60Hz
	Electric power supply	Max power	W/DECK	300
FEEDING AND POWER	Electric power supply	Ampère max	A/DECK	1,6
(EACH DECK NEEDS TO BE CONNECTED		Connecting cable	AWG/DECK	14
NDEPENDENTLY AND THE LOAD	Proofer power supply	Standard feeding	A.C. V240 1ph 60Hz	
SHOWN BELOW ARE PER DECK)		Max power	kW	1,8
		*Medium cons/hour	kWh	0,9
		Ampère Max	A/DECK	7,5
		Connecting cable	AWG/DECK	14
		Baking chamber	A.C. V208 1ph 60Hz	
	Feeding on request	baking chamber	A.C. V120	1ph 60Hz
		Proofer	A.C. V208	1ph 60Hz